

Flail Mulchers 80-250 HP







SEPPI M. Professional Flail Mulchers

Since 1971 SEPPI flail mowers have been working to satisfy professionals in agriculture and greenspace maintenance.

Strength and reliable performance, both in grass and wood, saves time and costs compared to less professional machines.

With a vast range of options and accessories, every machine can be equipped to meet specific professional needs, individual requirements or working conditions.



"Mulchers are a long-term investment. It is important to us that you remain satisfied with your mulcher."

SEPPI M. SpA

Our Commitment

- > Founded in 1939, we have specialized in manufacturing mulchers since 1971
- > Regardless of the manufacturer or brand, we only choose materials and products that meet our rigorous quality criteria
- > Continuous research and development
- > High quality and optimal service

Your Advantages

- > Reliable equipment as the result of years of experience in the sector
- > High quality materials to take on the harshest work conditions and quarantee maximum durability
- > Advanced technology for an investment for the future
- > Consulting and after sales service: You can rely on us!

Rotors and Tools



Triple helical rotor

> better power distribution, low noise and vibration.

Holders made of forged and tempered steel, high strength screws and heads

> ensures high wear resistance.





Powerful rotors of the product families S9 and WBS with SMO flails for mulching grass, brush and prunings made of forged steel >self-sharpening and wear-resistant.





SMWA multipla rotor with tools of choice, standard SMW flails, or optional SML flails or Y knives on shackles for mulching grass and brushwood.







Robust chassis made of high tensile steel with internal wear plates. Tempered counter cutters for a perfect mulching result.







Flail Mulchers

80-250 HP

Find the machine according to your application here.

The following mulchers are designed for tractors with a nominal power of 80-250 HP.

They mulch grass and prunings up to 11 cm [4"] in diameter.

Mulchers for 20-120 HP tractors and applications for material up to 7 cm [3"] in diameter are compiled in a separate brochure.

Versatility of SEPPI M. flail mulchers



Open rear hood: to mulch grass with low power consumption



Closed rear hood: for fine mulching prunings and brushes

W	Working width cm [inch] Model · Weight						ncł	ո]	Model · We	ight¹ · Tractor²				MA	TR	
200					350	00	000	009	800				linkage	side shift	tools	Ø max
_ 79	. 89	• 98	• 108	• 118	118	107	191	236	315		S9 base 870-1.170 kg [1,920-2,560 lb] 100 - 180 HP		reversible	fix		9 cm [3.5"]
•	•	•	•	•							S9 dyna 930-1.280 kg [2,050-2,820 lb] 100 - 180 HP		reversible pyramid linkage	linear hydraulic		9 cm [3.5"]
•	•	•	•	•							S9 coupé 880-1.210 kg [1,940-2,670 lb] 100 - 180 HP		rear	linear hydraulic		9 cm [3.5"]
	•	•	•	•	•						WBS 1.210-1.600 kg [2,670-3,530 lb] 130 - 200 HP		reversible	fix		11 cm [4.3"]
	•	•	•	•	•						WBS fh 1.480-1.880 kg [3,260-4,150 lb] 130 - 200 HP		reversible pyramid linkage	linear hydraulic		11 cm [4.3"]
							•	•			SMWA multipla 2.780-2.980 kg [6,130-6,570 lb] 80 - 150 HP		trailer hitch	3 machines L500: 175+200+175 L600: 200+225+200		5 cm [2"]
				Æ	(A)						S9 multipla 4.950 kg [10,900 lb] 100 - 250 HP	C1 - trailer h C2 - rear link C3 - rear link C4 - rear link	age forward	3 machines L800: 300+275+300	(2)	9 cm [3.5"]
		-														

¹ standard version without options

² tractor nominal power



S9 base

5 100-180 HP

Ø max. 9 cm [3.5 inch]

Heavy duty flail mulcher with reversible linkage

The S9 series machines mulch grass, vegetation and prunings up to 9 cm [3.5"] in diameter. The adjustable rear hood allows you to alter the degree of mulching.

The **S9 base** has a central 3-point linkage. The mulcher is reversible and can be driven in both direction - front and rear.

You can get this model also with motor - ready to go with a hydraulic track loader!

Standard version and characteristics

- > Mulches grass and brush up to 9 cm [3.5"]Ø
- > Working speed 3-10 km/h
- > 3 point linkage cat. 2 reversible
- > 1000 rpm gearbox with freewheel and through shaft
- > Belt transmission
- > Adjustable rear hood with rubber protection
- > Front protection with chains
- > Support roller 193 mm Ø
- > Rotor with SMO flails

Optional configuration and accessories

- > 540 rpm gearbox
- > Gearbox with automatic inverter and double freewheel
- > Additional 3-point linkage
- > Front attachment
- > Belt cover on the right (working left)
- > Additional front rubber flap
- > Roller scraper
- > Rubber wheels instead of roller
- Linkage for for hydraulic track loader / slope groomer and transmission with 80 cm³ motor (available for models 225-300)
- > Attachments for undercanopy maintenance (details see separate brochure)







▶ YouTube www.youtube.com/seppimulcher

Tools



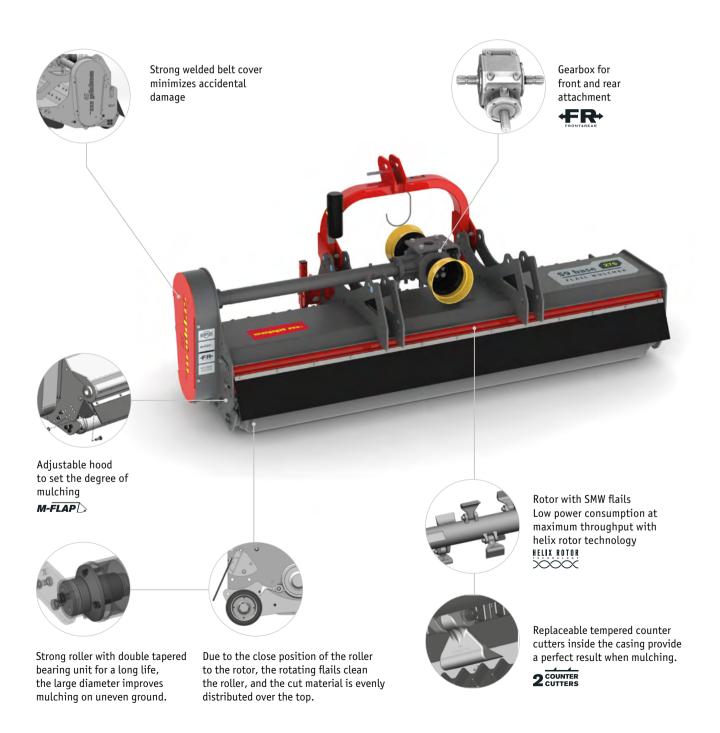
Flails SMO

Specifications · S9 base	· · ·				Nominal tractor	oower 100-180 HP
Working width	cm [inch]	200 [79]	225 [89]	250 [98]	275 [108]	300 [118]
Overall width	cm [inch]	215 [85]	240 [95]	265 [100]	290 [114]	315 [124]
Depth	cm [inch]	117 [46]	117 [46]	117 [46]	117 [46]	117 [46]
Height	cm [inch]	116 [46]	116 [46]	116 [46]	116 [46]	116 [46]
Weight · base value	kg [lb]	870 [1,918]	940 [2,072]	1.010 [2,227]	1.090 [2,403]	1.170 [2,579]
Belts	qty	5	5	5	5	5
Flails	qty	21	24	27	27	30

S9 base · features

Strong and robust casing made of high-tensile steel, with replaceable wear plates.







S9 dyna

5 100-180 HP

Ø max. 9 cm [3.5 inch]

Heavy duty flail mulcher with innovative reversible linkage

The S9 series machines mulch grass, vegetation and prunings up to 9 cm [3.5"] in diameter. The adjustable rear hood allows you to alter the degree of mulching.

The **S9 dyna** is characterized by an innovative, pyramid-shaped 3-point linkage, suitable for front and rear attachment. The top link connection provides high stability and is easily reversed to allow front or rear mount to be achieved without heavy lifting.

Standard version and characteristics

- > Mulches grass and brush up to 9 cm [3.5"]Ø
- > Working speed 3-10 km/h
- > 3 point linkage cat. 2 reversible
- > Linear hydraulic side shift
- > 1000 rpm gearbox with freewheel and through shaft
- > Belt transmission
- > Adjustable rear hood with rubber protection
- > Front protection with chains
- > Support roller 193 mm Ø
- > Rotor with SMO flails

Optional configuration and accessories

- > 540 rpm gearbox
- > Gearbox with automatic inverter and double freewheel
- > Belt cover on the right (working left)
- > Additional front rubber flap
- > Roller scraper
- > Rubber wheels instead of roller





▶ YouTube www.youtube.com/seppimulcher

Tools



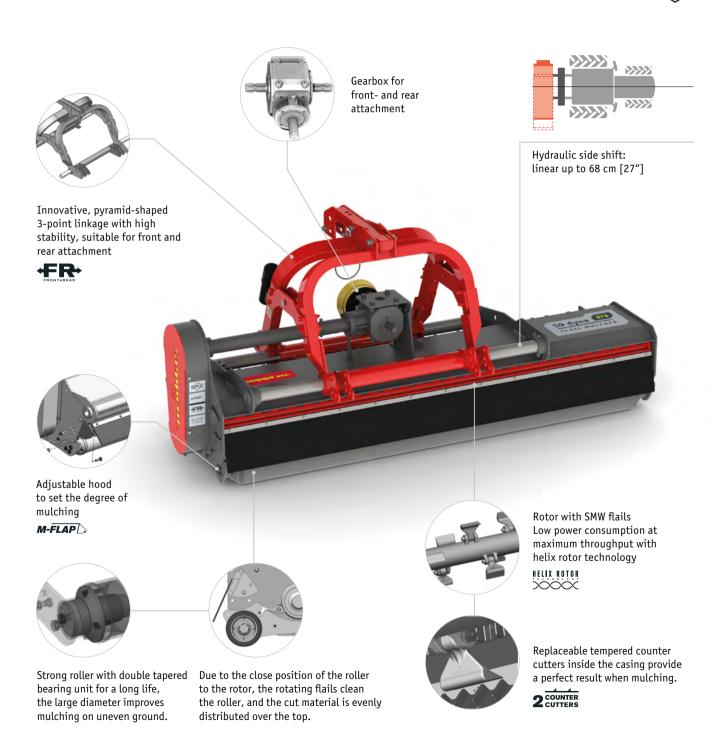


Specifications · S9 dyna Nominal tractor power 100 180							
Working width	cm [inch]	200 [79]	225 [89]	250 [98]	275 [108]	300 [118]	
Side shift from max to the	left L R cm [inch]	133 67 [52 26]	153 72 [60 28]	133 117 [52 46]	151 124 [59 26]	151 149 [52 49]	
middle of tractor max to the	right L R cm [inch]	66 134 [26 53]	85 140 [33 55]	66 184 [26 72]	84 191 [33 75]	84 216 [33 85]	
Overall width	cm [inch]	215 [85]	240 [95]	265 [100]	290 [114]	315 [124]	
Depth	cm [inch]	127 [50]	127 [50]	127 [50]	127 [50]	127 [50]	
Height	cm [inch]	130 [51]	130 [51]	130 [51]	130 [51]	130 [51]	
Weight · base value	kg	930 [2,050]	1.010 [2,227]	1.100 [2,425]	1.190 [2,624]	1.280 [2,822]	
Belts	Anzahl	5	5	5	5	5	
Flails	Anzahl	21	24	27	27	30	

S9 dyna · features

Strong and robust casing made of high-tensile steel, with replaceable wear plates.







S9 coupé

5 100-150 HP

Ø max. 9 cm [3.5 inch]

Heavy duty flail mulcher with side shift linkage and compact profile

The S9 series machines mulch grass, vegetation and prunings up to 9 cm [3.5"] in diameter. The adjustable rear hood allows you to alter the degree of mulching.

The side shift is linear and works even while the machine is mowing, with hydraulic control from the tractor seat.

The low and compact profil of the **S9 coupé** allows the machine to mulch very close to the crop and it therefore can work directly under the canopy without damaging fruit.

Standard version and characteristics

- > Mulches grass and brush up to 9 cm [3.5"]Ø
- > Working speed 3-10 km/h
- > 3 point rear linkage cat. 2
- > Linear hydraulic side shift
- > 1000 rpm gearbox with freewheel and through shaft
- > Belt transmission
- > Adjustable rear hood with rubber protection
- > Front protection with chains
- > Support roller 193 mm Ø
- > Rotor with SMO flails

Optional configuration and accessories

- > 540 rpm gearbox
- > Belt cover on the right
 (working left)
- > Front protection with metal flaps instead of chains
- > Roller scraper





▶ YouTube www.youtube.com/seppimulcher

Tools



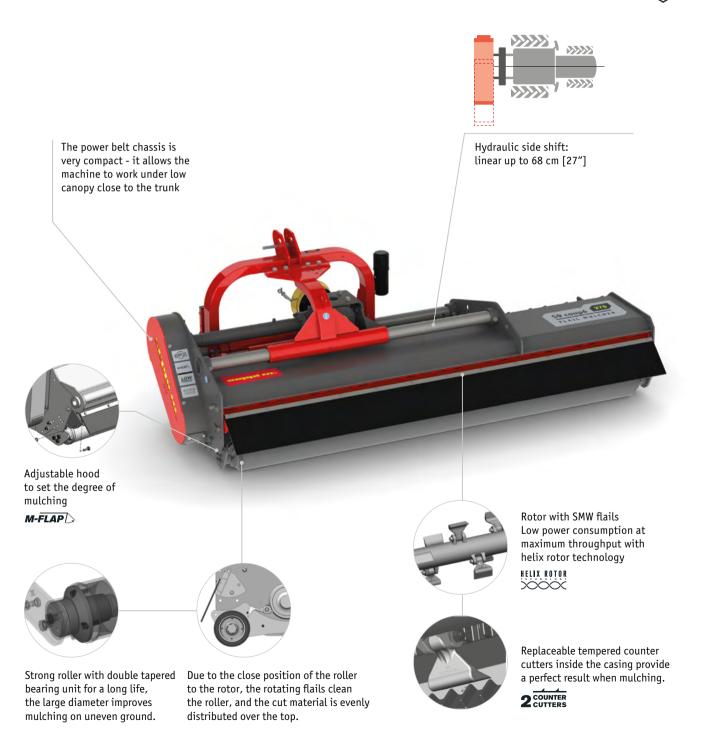


Specifications • S9 coupé	Specifications · S9 coupé Nominal tractor power 100-150 H							
Working width	cm [inch]	200 [79]	225 [89]	250 [98]	275 [108]	300 [118]		
Side shift from ma	x to the left L R cm [inch]	126 74 [50 29]	126 99 [50 40]	126 124 [50 50]	126 149 [50 59]	126 174 [50 70]		
middle of tractor ama	x to the right L R cm [inch]	59 141 [23 56]	59 166 [50 65]	59 191 [23 75]	59 216 [23 85]	59 241 [23 96]		
Overall width	cm [inch]	215 [85]	240 [95]	265 [100]	290 [114]	315 [124]		
Depth	cm [inch]	112 [44]	112 [44]	112 [44]	112 [44]	112 [44]		
Height	cm [inch]	105 [41]	105 [41]	105 [41]	105 [41]	105 [41]		
Weight · base value	kg	880 [1,940]	960 [2,116]	1.025 [2,260]	1.110 [2,447]	1.210 [2,668]		
Belts	Anzahl	5	5	5	5	5		
Flails	Anzahl	21	24	27	27	30		

S9 coupé · features

Strong and robust casing made of high-tensile steel, with replaceable wear plates.







WBS

5 130-200 HP

Ø max. 11 cm [4.3 inch]

Strong heavy duty flail mulcher with reversible linkage

WBS series machines mulch grass, vegetation and prunings up to 11 cm [4.3"] in diameter. The adjustable rear hood allows you to alter the degree of mulching.

The **WBS** has a central 3-point linkage. The mulcher is reversible and can be driven in both direction - front and rear.

You can get this model also with motor - ready to go with a hydraulic track loader!

Standard version and characteristics

- > Mulches grass and brush up to 11 cm [4.3"]Ø
- > Working speed 3-10 km/h
- > 3 point linkage cat. 2 reversible
- > 1000 rpm gearbox with freewheel and through shaft
- > Belt transmission
- > Adjustable rear hood with rubber protection
- > Front protection with chains
- > Support roller 193 mm Ø
- > Rotor with SMO flails

Optional configuration and accessories

- > 540 rpm gearbox
- > Additional 3-point linkage
- > Front attachment
- > Additional front rubber flap
- > Rake hood complete with rakes
- > Fine shred kit
- Linkage for for hydraulic track loader / slope groomer and transmission with 80 cm³ motor (available for models 225, 300, 350)



► YouTube www.youtube.com/seppimulcher

Tools



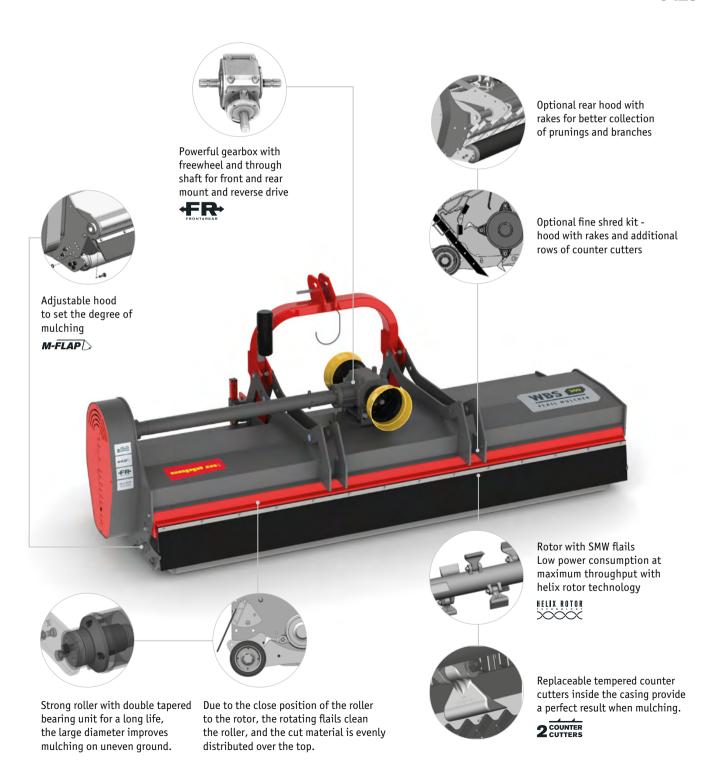
Flails SMO

Specifications · WBS					Nominal tractor	power 130-200 HP
Working width	cm [inch]	225 [89]	250 [98]	275 [108]	300 [118]	350 [138]
Overall width	cm [inch]	245 [96]	270 [106]	295 [116]	320 [126]	370 [146]
Depth	cm [inch]	140 [55]	140 [55]	140 [55]	140 [55]	140 [55]
Height	cm [inch]	125 [49]	125 [49]	125 [49]	125 [49]	125 [49]
Weight · base value	kg [lb]	1.210 [2,670]	1.270 [2,800]	1.370 [3,020]	1.420 [3,130]	1.600 [3,530]
Belts	qty	5	5	5	5	5
Flails	qty	24	26	28	32	36

WBS · features

Robust reinforced chassis made of high tensile steel.







WBS fh

5 130-200 HP

Ø max. 11 cm [4.3 inch]

Strong heavy duty flail mulcher with innovative reversible linkage

The WBS series machines mulch grass, vegetation and prunings up to 11 cm [4.3"] in diameter. The adjustable rear hood allows you to alter the degree of mulching.

The **WBS fh** is characterized by an innovative, pyramid-shaped 3-point linkage, suitable for front and rear attachment. The top link connection provides high stability and is easily reversed to allow front or rear mount to be achieved without heavy lifting.

Standard version and characteristics

- > Mulches grass and brush up to 11 cm [4.3"]Ø
- > Working speed 3-10 km/h
- > 3 point linkage cat. 2 reversible
- > Linear hydraulic side shift
- > 1000 rpm gearbox with freewheel and through shaft
- > Belt transmission
- > Adjustable rear hood with rubber protection
- > Front protection with chains
- > Support roller 193 mm Ø
- > Rotor with SMO flails

Optional configuration and accessories

- > 540 rpm gearbox
- > Front attachment
- > Additional front rubber flap
- > Rake hood complete with rakes
- > Fine shred kit



☑ YouTube www.youtube.com/seppimulcher

Tools



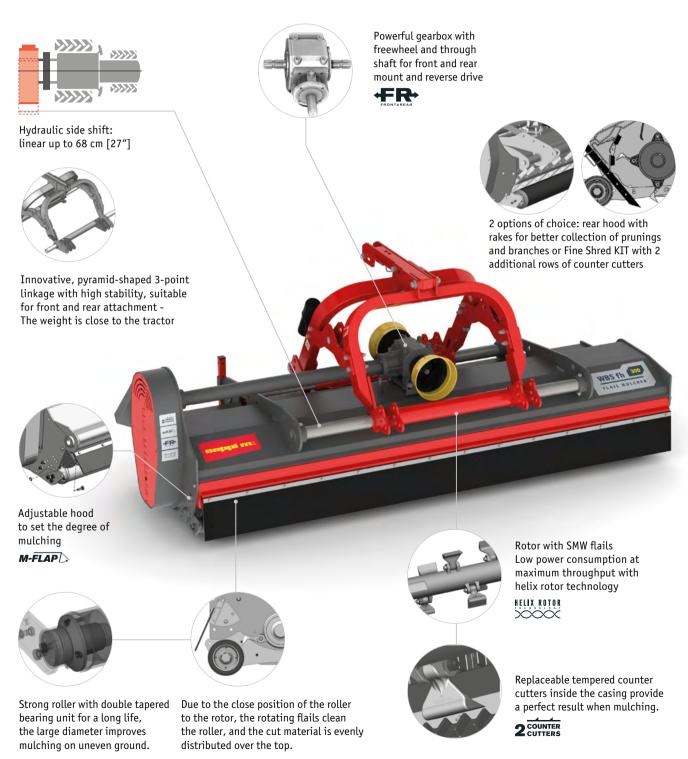
Flails

Specifications · WBS fh	Specifications • WBS fh Nominal tractor power 130-200 HF							
Working width	cm [inch]	225 [89]	250 [98]	275 [108]	300 [118]	350 [138]		
Side shift from max to the left	L R cm [inch]	133 92 [52 36]	158 92 [62 36]	171 104 [67 41]	183 117 [72 46]	208 142 [82 56]		
middle of tractor amax to the right	L R cm [inch]	66 159 [26 63]	91 159 [36 63]	103 172 [41 68]	116 184 [46 72]	141 209 [56 82]		
Overall width	cm [inch]	245 [96]	270 [106]	295 [116]	320 [126]	370 [146]		
Depth	cm [inch]	140 [55]	140 [55]	140 [55]	140 [55]	140 [55]		
Height	cm [inch]	125 [49]	125 [49]	125 [49]	125 [49]	125 [49]		
Weight · base value	kg	1.480 [3,260]	1.540 [3,400]	1.650 [3,640]	1.700 [3,750]	1.880 [4,150]		
Belts	Anzahl	5	5	5	5	5		
Flails	Anzahl	24	26	28	32	36		

WBS fh · features

Robust reinforced chassis made of high tensile steel.

S420





SMWA multipla

5 80-150 HP

Ø max. 5 cm [2 inch]

Large area mulcher for up to 6 meters [20 feet] working width

The SMWA multipla combines 3 machines for mowing large areas such as uncultivated land, parks, golf courses and airports. It mulches grass and prunings up to 5 cm [2 inches] and reaches working widths of 6 meters [20 feet].

The multipla hitch has a central and two lateral mulchers. The central device **SMWA rev cf** can be used independently.

The standard hydraulic system with solenoid valves and remote control allows the lifting of each individual mulcher. The mulchers perfectly follow the contours of the ground for a clean cut.

Standard version and characteristics

- > Mulches grass and brush up to 5 cm [2 inches] Ø
- > Working speed 3-10 km/h
- > Trailer hitch with two lateral mowers and the central SMWA rev cf, with 2 wheels and parking stand
- > 1000 rpm gearbox
- > STOPSAFE safety system
- > Belt transmission
- > Hydraulic system with valves and remote control
- > Adjustable rear hood with rubber protection
- > Front protection with metal flaps
- > Support roller 152 mm Ø
- > Rotor with SMW flails

Optional configuration and accessories

- > PTO drive shaft with freewheel and wide angle
- > Rotor with SML flails
- > Rotor with Y flails
- > 540 rpm qearbox
- > Front protection with metal flaps instead of chains
- > Roller scraper
- > Rear lamp kit with anti-collision bar
- > Mud quards







Tools







Flail SML

Flail

SMW



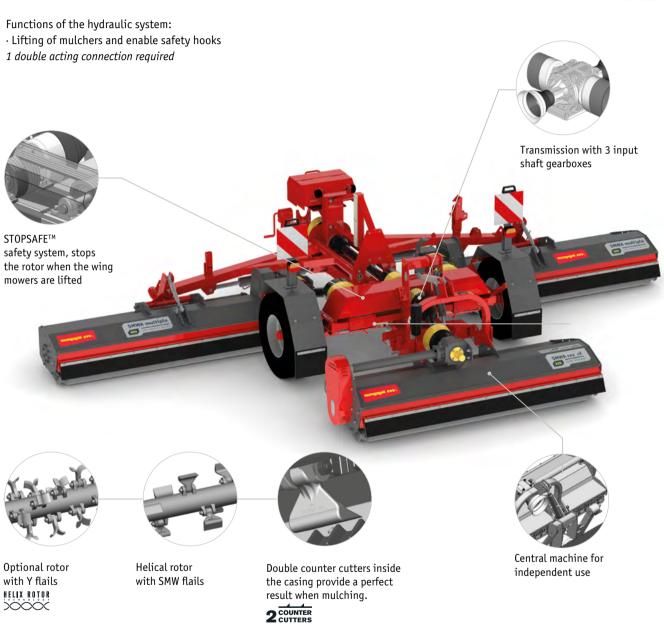
Knives
Y DUO (SMW)

Specifications · SMWA mult	ipla	No	ominal tractor power 80-150 HP
Working width	cm [inch]	500 [197]	600 [236]
Overall width	cm [inch]	500 [197]	600 [236]
Transport width	cm [inch]	240 [94]	240 [94]
Depth	cm [inch]	450 [177]	450 [177]
Transport depth	cm [inch]	290 [114]	310 [122]
Weight · base value	kg [lb]	2.780 [6,130]	2.980 [6,570]
Belts	qty	3 x 4	3 x 4
SMW flails	qty	60	66
SML flails	qty	111	123
Y knives	qty	111	123

SMWA multipla · features

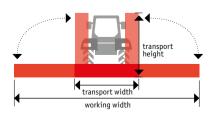
Robust chassis made of high tensile steel.

S420



	Α	В	С
500	175 cm [69"]	200 cm [79"]	175 cm [69"]
600	200 cm [61"]	225 cm [89"]	200 cm [61"]





Each single mulcher can be folded up for transport and parking.



S9 multipla

5 100-250 HP

Ø max. 9 cm [3.5"]

Powerful large area mulcher for up to 8 meters [26 feet] working width

This multipla combines 3 powerful S9 mulchers that are not only used on large lawns such as golf courses and airports, but also prove their skills in stubble fields shredding demanding material quickly and extensively. It mulches grass and prunings up to 9 cm (3.5 inches) and reaches working widths up to 8 meters (26 feet).

The S9 multipla is available in 4 configurations. With the trailer hitch of the standard version the mulchers are pulled forward. The optional variations are rear mounted to a 3 point linkage, one model is designed for moving forward and the other one prepared for a pushed machine is moving in reserve. In all cases the central mulcher **S9 base** can be used independently, also in front of the tractor. Another version with 3-point linkage has two machines and can be used in combination with a front mulcher.

The mulchers adapt to the terrain during the journey and can be lifted simultaneously via the hydraulic remote control.

Standard version and characteristics

- > Mulches grass and brush up to 9 cm [3.5 inches] Ø
- > Working speed 3-10 km/h
- > Configuration C1: Trailer hitch with two lateral mowers and the central S9 base, with 2 wheels, mud quards and hydraulic parking stand
- > 1000 rpm gearbox
- > Belt transmission
- > Hydraulic system
- > Tristop pneumatic brake system
- > Automatic greasing system
- > Adjustable rear hood with rubber protection
- > Front protection with chains
- > Support roller 193 mm \emptyset
- > Rear lamp kit and chevrons
- > Rotor with SMO flails

Optional configuration and accessories

- Configuration C2:3 point linkage 3 mulcher forward drive
- Configuration C3:3 point linkage 3 mulcher reserve drive/push
- Configuration C4:3 point linkage 2 mulcher forward drive
- > PTO drive shaft with wide angle (compatible with C1)
- > PTO drive shaft (compatible with C2,C3,C4)
- > Roller scraper







☑ YouTube www.youtube.com/seppimulcher

Automatic greasing system for rotors and rollers

Tools





Flail

Specifications · S9 multipla		Standard - C1	C2	C3	C4
Working width	cm [inch]	800 [315]	800 [315]	800 [315]	800 [315]
Overall width	cm [inch]	805 [317]	805 [317]	805 [317]	805 [317]
Transport width	cm [inch]	295 [116]	295 [116]	295 [116]	295 [116]
Depth	cm [inch]	495 [195]	290 [114]	290 [114]	162 [64]
Transport depth	cm [inch]	395 [156]	395 [156]	395 [156]	395 [156]
Weight · base value	kg [lb]	4.950[10,910]	4.500 [9,920]	4.500 [9,920]	3.400 [7,500]
Belts	qty	3 x 5	3 x 5	3 x 5	2 x 5
SMO flails	qty	87	87	87	60
Nominal tractor power	HP	100-250	100-250	100-250	100-250

S9 multipla · features

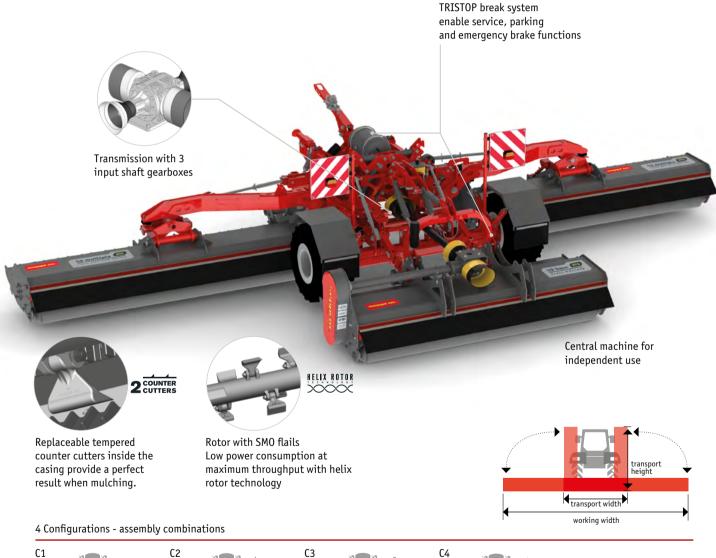
Strong and robust casing made of high-tensile steel, with replaceable wear plates.

S420



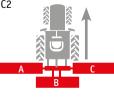
Functions of the hydraulic system:

- · Lifting of mulchers including safety hooks
- · Lift limiter for a fast turnaround
- · Towed version C1 with hydraulic parking stand
- 1 single and 1 double acting connection required

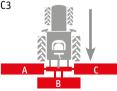




Trailer hitch with 3 machines forward drive



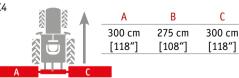
3 point linkage with 3 machines forward drive



3 point linkage with 3 machines reverse drive - push




3 point linkage with 2 machines forward drive

































SEPPI M. SpA | AG Italy

Zona Artigianale 1 Handwerkerzone I-39052 Caldaro|Kaltern (BZ) T. +39 0471 963 550 www.seppi.com **SEPPI M. USA**

Division of SEPPI M. SpA 9077 Gold Park Drive West Chester, OH 45011 T. +1 513 443 6339

